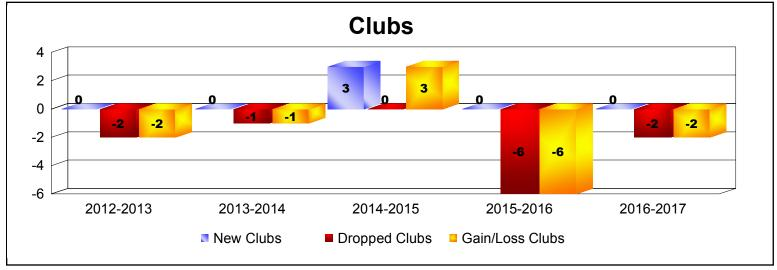
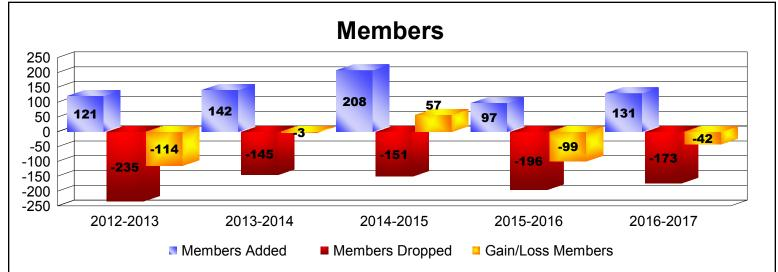
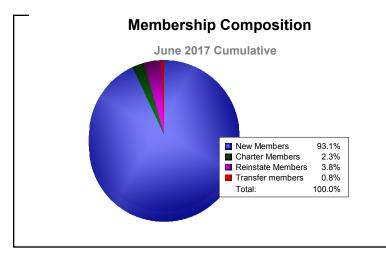
District 34 A

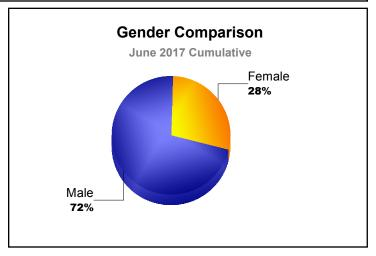
As of June 2017 Cumulative

Year	New Clubs	Dropped Clubs	Gain/ Loss Clubs	New Members	Charter Members	Reinstate Members	Transfer Members	Total Member Added	Total Members Dropped	Gain/ Loss Members
2012-2013	0	-2	-2	108	1	10	2	121	-235	-114
2013-2014	0	-1	-1	127	3	4	8	142	-145	-3
2014-2015	3	0	3	115	74	11	8	208	-151	57
2015-2016	0	-6	-6	89	2	4	2	97	-196	-99
2016-2017	0	-2	-2	122	3	5	1	131	-173	-42
Average	1	-2	-2	112	17	7	4	140	-180	-40









MBR0065 Page 1 of 1 7/21/2017 12:51:09PM